

Meeting the Current Clinical Challenges in PALTC



FMDA Journal Club

March 30, 2022 Kenneth Scheppke, MD, FAEMS – Special Guest Kim Smoak, MSH, QIDP – Special Guest Diane Sanders-Cepeda, DO, CMD – Host Tracking Home

Data Visualizations >

Global Map

U.S. Map

Data in Motion

Tracking FAQ

COVID-19 United States Cases by County Johns Hopkins University

States/Territories

Please select from list

County (or Ec Please select

Top 25 Confirmed Cases by County

Los Angeles

Maricopa

Miami-Dade

Cook

Harris

San Diego

Kings

Queens

Riverside

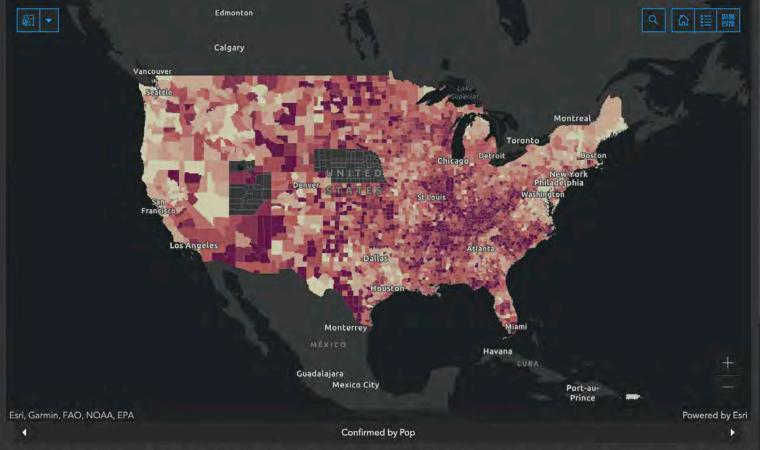
Broward

Orange

San Bernardino

Dallas





Data is updated once per day to allow the system to pull county-level data. For the most up-to-date confirmed cases and deaths, please see the COVID-19 Global Map. New York City borough deaths data does not include Probable COVID-19 deaths, as this data is not reported.

Top 20 Counties by Number of Deaths

31,626 deaths

Los Angeles

16,393 deaths

Maricopa

14,250 deaths

Cook

12,783 deaths

Kings

11,834 deaths

Queens

10.858 deaths

Harris

10,765 deaths

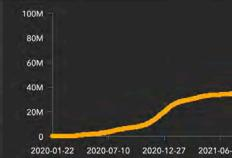
Miami-Dade

7,861 deaths

Wayne

7,739 deaths

Clark



Agenda



Clinical Updates



Addressing PALTC Policy Changes & Staffing Challenges



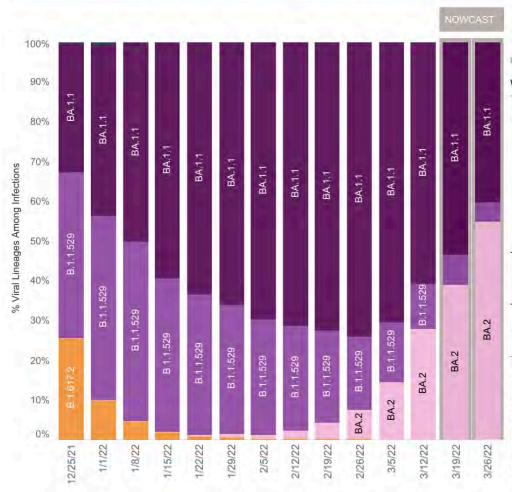
Endemic Preparedness



Open Discussion

United States: 12/19/2021 - 3/26/2022

United States: 3/20/2022 - 3/26/2022 NOWCAST



USA				
WHO label	Lineage #	US Class	%Total	95%PI
Omicron	BA.2	voc	54.9%	50.8-59.1%
	BA.1.1	VOC	40.4%	36.4-44.5%
	B.1.1.529	VOC	4.7%	3.9-5.7%
Delta	B.1.617.2	VOC	0.0%	0.0-0.0%
Other	Other*		0.0%	0.0-0.0%

^{*} Enumerated lineages are US VOC and lineages circulating above 1% nationally in at least one week period. "Other" represents the aggregation of lineages which are circulating <1% nationally during all weeks displayed.

^{**} These data include Nowcast estimates, which are modeled projections that may differ from weighted estimates generated at later dates

[#] AY.1-AY.133 and their sublineages are aggregated with B.1.617.2. BA.1 and BA.3 are aggregated with B.1.1.529. For regional data, BA.1.1 is also aggregated with B.1.1.529, as it currently cannot be reliably called in each region.



Coronavirus (COVID-19) Update: FDA Authorizes Second Booster Dose of Two COVID-19 Vaccines for Older and Immunocompromised Individuals



For Immediate Release: March 29, 2022



BRIEFING ROOM

FACT SHEET: Protecting Seniors by Improving Safety and Quality of Care in the Nation's Nursing Homes

FEBRUARY 28, 2022 • STATEMENTS AND RELEASES

Key Priorities of Biden's Nursing Home Plan

1

Ensuring Taxpayer Dollars Support Nursing Homes That Provide Safe, Adequate, and Dignified Care 2

Enhancing Accountability and Oversight 3

Increasing Transparency

4

Creating Pathways to Good-paying Jobs with the Free and Fair Choice to Join a Union 5

Ensuring Pandemic and Emergency Preparedness in Nursing Homes





AHCA/NCAL / Communications & News / Press Releases / Nursing Home Industry Reacts to the Biden Administration's Nursing Home Reform Plan

Nursing Home Industry Reacts to the Biden Administration's Nursing Home Reform Plan



Statement Responding to President Biden's Nursing Home Reform Proposals

March 3, 2022

Addressing the PALTC Policy Changes & Staffing Challenges

Kim Smoak, MSH, QIDP

Deputy Secretary/State Survey Agency Director

Division of Health Quality Assurance

Agency for Health Care Administration






Kenneth Scheppke, MD, FAEMS

Deputy Secretary for Health, State of Florida Department of Health





Open Discussion



400 Executive Center Drive, Suite 208 West Palm Beach, FL 33401

www.fmda.org; www.bestcarepractices.org





This meeting has been recorded and will be available at www.fmda.org/journalclub.php